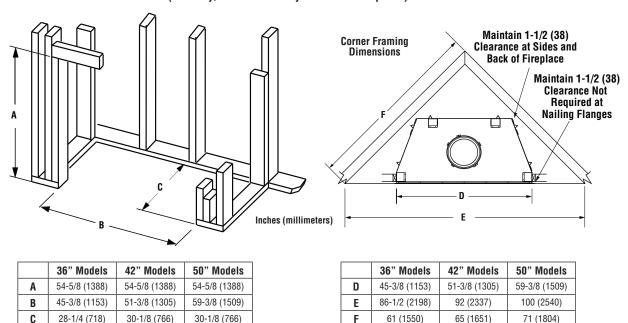
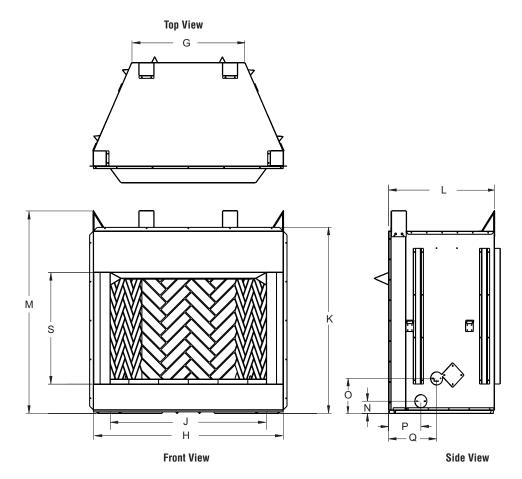
# **VENT-FREE FIREPLACES**

(Box only, Mosaic Masonry Brick Liner Required)



Diagrams, illustrations and photographs are not to scale. Consult installation instructions. Product designs, materials, dimensions, specifications, colors, and prices are subject to change or discontinuance without notice.



	36"	42"	50"
	Model	Model	Model
G	29	30-3/8	38-3/8
	(737)	(772)	(975)
Н	45-1/8	51-1/8	59-1/8
	(1147)	(1299)	(1502)
J	36	42	50
	(914)	(1067)	(1270)
K	50	50	50
	(1270)	(1270)	(1270)
L	26-3/4	26-5/8	28-5/8
	(680)	(677)	(727)
M	54-1/2	54-1/2	54-1/2
	(1385)	(1385)	(1385)
N	3-3/8	3-3/8	3-3/8
	(86)	(86)	(86)
0	9-1/2	9-1/2	9-1/2
	(242)	(242)	(242)
Р	7-3/8	8-3/4	8-3/4
	(188)	(223)	(223)
Q	11-1/8	13	13
	(283)	(330)	(330)
S	30	30	30
	(762)	(762)	(762)

Inches (millimeters)

Superior

#### **Fireplace Reference Information** Shipping Wt. Shipping Vol. Cat. No. Model 109.1 cu. ft. F4228 VRT6036 446 lb F4229 VRT6042 520 lb. 109.1 cu. ft. F4230 VRT6050 620 lb. 109.1 cu. ft.

Mosaic Masonry Brick Reference Information							
Cat. No.	Model	Shipping Wt.	Shipping Vol.				
F0334	Mosaic36M2	421 lb.	24.5 cu. ft.				
F0335	Mosaic36M4	421 lb.	24.5 cu. ft.				
F0336	Mosaic36M2	421 lb.	24.5 cu. ft.				
F0337	Mosaic36M4	421 lb.	24.5 cu. ft.				
F0338	Mosaic36M5	421 lb.	24.5 cu. ft.				
F0339	Mosaic36M3	421 lb.	24.5 cu. ft.				
F0340	Mosaic36M5	421 lb.	24.5 cu. ft.				
F0341	Mosaic36M3	421 lb.	24.5 cu. ft.				

Mosaic Masonry Brick Reference Information							
Cat. No.	Model	Shipping Wt.	Shipping Vol.				
F0342	Mosaic42M2	445 lb.	24.5 cu. ft.				
F0343	Mosaic42M4	445 lb.	24.5 cu. ft.				
F0344	Mosaic42M2	445 lb.	24.5 cu. ft.				
F0345	Mosaic42M4	445 lb.	24.5 cu. ft.				
F0346	Mosaic42M5	445 lb.	24.5 cu. ft.				
F0347	Mosaic42M3	445 lb.	24.5 cu. ft.				
F0348	Mosaic42M5	445 lb.	24.5 cu. ft.				
F0349	Mosaic42M3	445 lb.	24.5 cu. ft.				

Mosaic Masonry Brick Reference Information						
Cat. No.	Model	Shipping Wt.	Shipping Vol.			
F0350	Mosaic50M2	498 lb.	24.5 cu. ft.			
F0351	Mosaic50M4	498 lb.	24.5 cu. ft.			
F0352	Mosaic50M2	498 lb.	24.5 cu. ft.			
F0353	Mosaic50M4	498 lb.	24.5 cu. ft.			
F0354	Mosaic50M5	498 lb.	24.5 cu. ft.			
F0355	Mosaic50M3	498 lb.	24.5 cu. ft.			
F0356	Mosaic50M5	498 lb.	24.5 cu. ft.			
F0357	Mosaic50M3	498 lb.	24.5 cu. ft.			

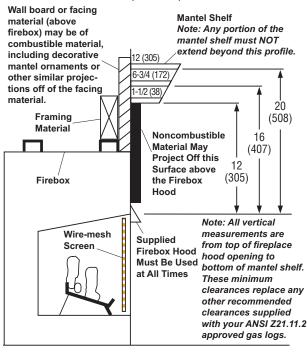
# Listing Information



Report No. F09-130

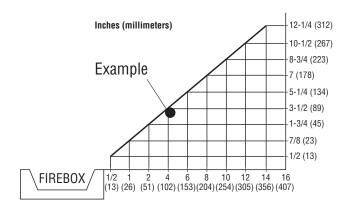
These appliances comply with National Safety Standards and are listed by PFS Corporation to ANSI Z21.11.2 as unvented Gas-fired from heaters

### Inches (millimeters)

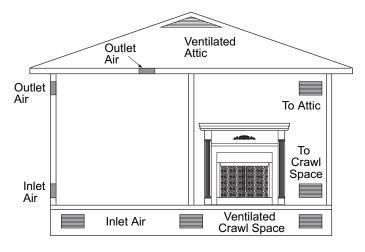


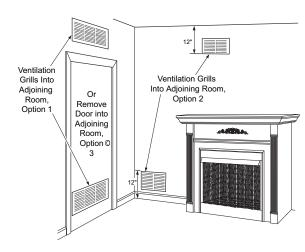
## Minimum Wall and Ceiling Clearances (see figure below)

- A. Clearances from the side of the fireplace cabinet to any combustible material and wall should follow diagram shown here.
  - **Example:** The face of a mantel, bookshelf, etc. is made of combustible material and protrudes  $3^{1/2}$ " from the wall. This combustible material must be 4" from the side of the fireplace cabinet.
- B. Clearances from the top of the firebox opening to the ceiling should not be less than  $42^n$
- C. When the firebox is installed directly on carpeting, vinyl tile or other combustible material, other than wood flooring, the firebox should be installed on a metal or wood panel extending the full width and depth of the enclosure.
- D. Clearances from the bottom of firebox to the floor is 0".



If the home meets certain criteria as defined in the Installation and operation manual, you must provide additional fresh air per the instructions in the manual.





NOTE: DIAGRAMS & ILLUSTRATIONS ARE NOT TO SCALE.

Printed in U.S.A. © 2019 Innovative Hearth Products P/N 901009-01 REV. NC 07/2019

